MS

EU25

Region

ALP

Species name:**Sicista betulina** Annex: **IV** Species group: **Mammals** Regions: **ALP ATL BOR CON**

Population

size & unit

156 grids

Population

Trend

Х

Assessments of conservation status at the European level (all biogeographical regions - EU25)

EU25	ATL										X	
EU25	BOR								135	3 grids	Х	
EU25	CON								> 18	35 grids	Х	
The i	northern	birch	mouse	(Sicista	betulina) is	distrib	uted	from	central	Europe	and
Scand	linavia to	o the	far east	Asia.	It uses	varie	≥tv of	habi	itats i	ncludina	boreal	and

Future

prospects

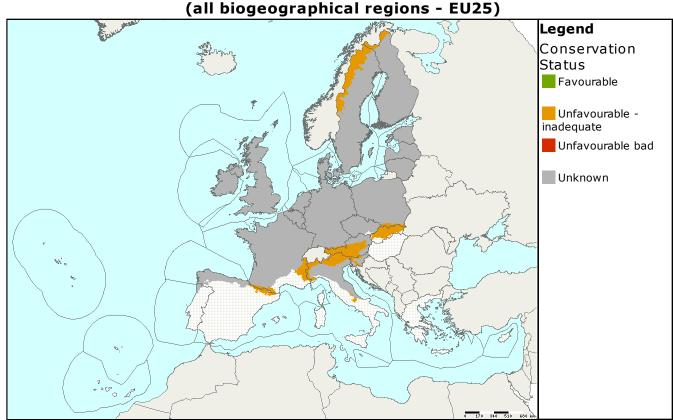
Overall


Conservation status assessment

Range | Population | Habitat

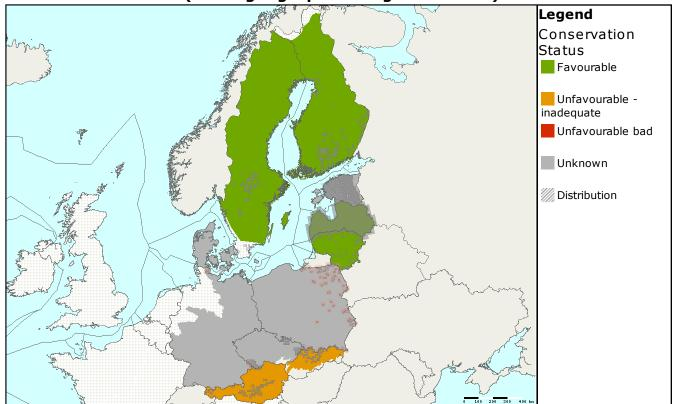
The northern birch mouse (Sicista betulina) is distributed from central Europe and Scandinavia to the far east Asia. It uses variety of habitats including boreal and montane forests, subalpine meadows and tundra. Main pressures can be agriculture and deforestation.

Overall assessments are 'unknown' for most of its range (Atlantic, Boreal and Continental regions). Better information is required in the future. 'There is also a lack of information for Alpine region but the assessment there is 'unfavourable-inadequate'. According to IUCN, species is 'least concern'.





Assessments of conservation status as reported by Member states (all biogeographical regions - EU25)



MSI	Region		nservation				Donulation	Data	
		Range	Population	Habitat	Future prospects	Overall	Size&unit	Population trend	quality
AT	ALP						61 - 61 grids	Х	3
DE	ALP						2 - (2) loc.	Х	3
PL	ALP						7 - (7) grids	Х	3
SE	ALP						2000 - 10000 indiv.	Х	3
SK	ALP						50 - 90 loc.	Х	3
DK	ATL						N/A x	Х	3
EE	BOR						378 - 378 grids	Х	3
FI	BOR						147 - (147) grids	Х	3
LT	BOR						40 - 50 loc.	Х	2
LV	BOR						1000 - 3000 indiv.	Х	3
SE	BOR						100000 - 900000 indiv.	Х	2
AT	CON						3 - 3 grids	Х	3
CZ	CON						45 - 45 grids	Х	2
DE	CON						5 - (5) loc.	Х	3
DK	CON						N/A x	Х	3
ΡL	CON						75 - (75) grids	X	3

Data quality is based on as assessment by each Member State, 1 = good, 2 = medium, 3 = poor

This information is derived from the Member State national reports submitted to the European Commission under Article 17 of the Habitats Directive in 2007 and covering the period 2001-2006. More detailed information is available at http://biodiversity.eionet.europa.eu/article17